

# JOYPUR PANCHANAN ROY COLLEGE P.O.- JOYPUR-FAKIRDAS, AMTA-II, HOWRAH-711401.

Part – A					
AQAR for the year (for example 20	)13-14)	2011-12			
1. Details of the Institution					
1.1 Name of the Institution	JOYPUR PANCHANAN ROY COLLEGE				
		YPUR-FAKIRDAS			
1.2 Address Line 1	P.O JC	DIPOR-FARINDAS			
Address Line 2	P.SJO	(PUR, AMTA-II			
City/Town	HOWRAH				
State	WEST BENGAL				
Pin Code	711401				
Institution e-mail address	joypurcollege@yahoo.in				
Contact Nos.	Tel. No. 03214-234-130 Mobile- 9732749040				
Name of the Head of the Institu	ution:	SAUMITRA SARKAR			

	Tel. No. v	with STD Co	de:	Tel. No.	03214-234-130		
Mc	obile:		[	Mobile- 9	732749040		
Nar	me of the	IQAC Co-orc	linator:	SMRITIRA	NJAN PRAMANI	К	
Mo	bile:		[	98304006	81		]
IQ/	AC e-mail	address:		joypurcoll	ege@yahoo.in		
1.3	NAAC Tra	nck ID (For e	x. MHCOG	N 18879)	WBCOGN132	42	
		OR					
1.4	(For Exar This EC n	ecutive Com mple EC/32/ o. is availab nstitution's A	A&A/143 d le in the rig	dated 3-5-2 ght corner	- bottom		
1.5	Website a	address:		Joypurpro	oycollege.in		
	W	eb-link of th	e AQAR:	www.jo	ypurproycollege	.in/aqar/	
		For ex. htt	p://www.l	adykeanec	ollege.edu.in/A	QAR2012-13.	doc
1.6	Accredita	tion Details					
	Sl. No.	Cycle	Grade	CGPA	Year of Accreditatio n	Validity Period	
	1	1 <sup>st</sup> Cycle	C++	67.60	2007	2012	

2	2 <sup>nd</sup> Cycle		
3	3 <sup>rd</sup> Cycle		
4	4 <sup>th</sup> Cycle		

1.7 Date of Establishment of IQAC : DD/MM/YYYY

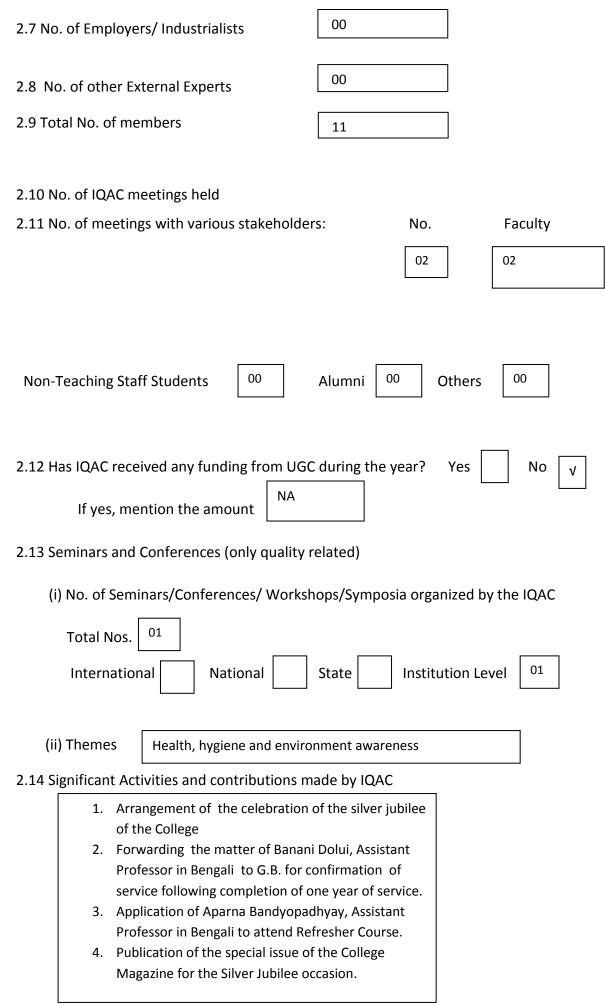
22/11/2010

1.8 Details of the previous year's AQAR submitted to NAAC after the latest Assessment and Accreditation by NAAC (*(for example AQAR 2010-11submitted to NAAC on 12-10-2011)* 

i. AQAR 2010-11 dt.10.03.2016 (DD/MM/YYYY)
ii. AQAR (DD/MM/YYYY)
iii. AQAR(DD/MM/YYYY)
iv. AQAR(DD/MM/YYYY)
1.9 Institutional Status
University State Central Deemed Private
Affiliated College Yes V No
Constituent College Yes No 🗸
Autonomous college of UGC Yes No 🗸
Regulatory Agency approved Institution Yes No
(eg. AICTE, BCI, MCI, PCI, NCI)
Type of Institution Co-education 🗸 Men Women
Urban Rural V Tribal
Financial Status Grant-in-aid ✓ UGC 2(f) ✓ UGC 12B ✓
Grant-in-aid + Self Financing Totally Self-financing
1.10 Type of Faculty/Programme
Arts V Science Commerce V Law PEI (Phys Edu)

TEI (Edu) Engineering Hea	alth Science Management
Others (Specify) . Nil	
1.11 Name of the Affiliating University (for the	e Colleges, UNIVERSITY OF CALCUTTA
1.12 Special status conferred by Central/ State	e Government UGC/CSIR/DST/DBT/ICMR etc
Autonomy by State/Central Govt. / Univer	sity NO
University with Potential for Excellence	NO UGC-CPE
DST Star Scheme	NO UGC-CE
UGC-Special Assistance Programme	NO DST-FI
UGC-Innovative PG programmes	NO Any other ( <i>Specify</i> )
UGC-Innovative PG programmes UGC-COP Programmes	
	NO     Any other (Specify)
UGC-COP Programmes	NO     Any other (Specify)
UGC-COP Programmes 2. IQAC Composition and Activities	NO     Any other (Specify)       NO
UGC-COP Programmes 2. IQAC Composition and Activities 2.1 No. of Teachers	NO     Any other (Specify)       NO
UGC-COP Programmes <b>2. IQAC Composition and Activities</b> 2.1 No. of Teachers 2.2 No. of Administrative/Technical staff	NO       Any other (Specify)         NO         07         01
UGC-COP Programmes 2. IQAC Composition and Activities 2.1 No. of Teachers 2.2 No. of Administrative/Technical staff 2.3 No. of students	NO       Any other (Specify)         NO         07         01         01

community representatives



#### 2.15 Plan of Action by IQAC/Outcome

The plan of action chalked out by the IQAC in the beginning of the year towards quality

enhancement and the outcome achieved by the end of the year  $^{\ast}$ 

Plan of Action	Achievements				
<ol> <li>To improve the condition of the library</li> </ol>	1. Books added				
2. To complete the syllabus	2. Completed				
within the stipulated time. 3. To improve the	3. Steps taken. Meeting with the				
<ol><li>To improve the attendance of the</li></ol>	Students' Union held.				
students in the class. 4. To buy new hp computers and printers with UGC	4. implemented				
assistance					
* Attach the Academic Calendar	of the year as Annexure.				
Whether the AQAR was placed in s	statutory body Yes 🗸 No				
Management Syndicate Any other body					
Provide the details of the action taken					
IQAC approached the highest	decision making body, the Governing Body				

of the College towards implementation of the plans adopted in the meeting and saw to it actively so that they are finished within time.

Part – B

#### Criterion – I

2.15

#### **1. Curricular Aspects**

	Number of	Number of	Number of	Number of value
Level of the	existing	programmes	self-financing	added / Career
Programme	Programme	added during the	0	Oriented
	S	year	programmes	programmes
PhD	Nil	Nil	Nil	Nil
PG	Nil	Nil	Nil	Nil
UG	07	Nil	Nil	Nil
PG Diploma	Nil	Nil	Nil	Nil

Advanced	Nil	Nil	Nil	Nil
Diploma				
Diploma	Nil	Nil	Nil	Nil
Certificate	Nil	Nil	Nil	Nil
Others	Nil	Nil	Nil	Nil
Total	07	Nil	Nil	Nil

Interdisciplinary	Nil	Nil	Nil	Nil
Innovative	Nil		Nil	Nil

# 1.2 (i) Flexibility of the Curriculum: CBCS/Core/Elective option / Open options(ii) Pattern of programmes:

Pattern	Number of programmes
Semester	
Trimester	
Annual	V

1.3 Feedback from stakeholders* (On all aspects)	Alumn	Parents √	Employers	Students 🗸
Mode of feedback :	Online	Manual	Co-operatir	ng schools (for PEI)

# \*Please provide an analysis of the feedback in the Annexure

1.4 Whether there is any revision/update of regulation or syllabi, if yes, mention their salient aspects.

NA

1.5 Any new Department/Centre introduced during the year. If yes, give details.

No

# Criterion – II

# 2. Teaching, Learning and Evaluation

2.1 Total No. of permanent faculty	Total	Asst. Professors	Associate Professors	Professors	Others
	08	04	04	00	00

1

2.2 No. of permanent faculty with Ph.D.

2.3 No. of Faculty Positions Recruited (R) and Vacant (V) during the year

Asst.		Associ	ate	Profe	ssors	Othe	rs	Total	
Profe	ssors	Profes	sors						
R	V	R	V	R	V	R	V	R	V
00	00	00	00	00	00	00	00	00	00

2.4 No. of Guest and Visiting faculty and Temporary faculty 02

00

00

2.5 Faculty participation in conferences and symposia:

No. of Faculty	International level	National level	State level	
Attended	Nil	Nil	11	
Presented	Nil	Nil	Nil	
Resource	Nil	Nil	Nil	
Persons	INII	INII	INII	

2.6 Innovative processes adopted by the institution in Teaching and Learning:

- 1. Adoption of audio- visual method.
- 2. ICT enabled teaching
- 3. Installation of internet connection
- 2.7 Total No. of actual teaching days during this academic year
- 2.8 Examination/ Evaluation Reforms initiated by the Institution (for example: Open Book Examination, Bar Coding, Double Valuation, Photocopy, Online Multiple Choice Questions)
- 2.9 No. of faculty members involved in curriculum restructuring/revision/syllabus development

NIL	

62%

NA

as member of Board of Study/Faculty/Curriculum Development workshop

184

- 2.10 Average percentage of attendance of students
- 2.11 Course/Programme wise distribution of pass percentage :

Title of the Programme	Total no. of students		D	Division		
Fiogramme	appeared	Distinction %	۱%	II %	III %	Pass %
B.A. Hons.	132			114	17	99%
B.A. General	192			92	100	100%
B.Com(H+G)	43			24	19	100%

2.12 How does IQAC Contribute/Monitor/Evaluate the Teaching & Learning processes :

- 1. Through meeting with the teachers.
- 2. By informing the students at induction meeting
- 3. Through Mid-term and Annual tests
- 2.13 Initiatives undertaken towards faculty development

Faculty / Staff Development Programmes	Number of faculty benefitted
Refresher courses	01
UGC – Faculty Improvement Programme	Nil
HRD programmes	Nil
Orientation programmes	01
Faculty exchange programme	Nil
Staff training conducted by the university	Nil
Staff training conducted by other institutions	Nil
Summer / Winter schools, Workshops, etc.	Nil
Others	Nil

2.14 Details of Administrative and Technical staff

Category	Number of Permanent Employees	Number of Vacant Positions	Number of permanent positions filled during the Year	Number of positions filled temporarily
Administrative Staff	08	04	00	01
Technical Staff	00	00	00	00

## Criterion – III

#### 3. Research, Consultancy and Extension

#### 3.1 Initiatives of the IQAC in Sensitizing/Promoting Research Climate in the institution

All teachers were encouraged to pursue Ph.D. programmes

#### 3.2 Details regarding major projects

	Completed	Ongoing	Sanctioned	Submitted
Number	Nil	Nil	Nil	Nil
Outlay in Rs. Lakhs	Nil	Nil	Nil	Nil

#### 3.3 Details regarding minor projects

	Completed	Ongoing	Sanctioned	Submitted
Number	Nil	Nil	Nil	Nil
Outlay in Rs. Lakhs	Nil	Nil	Nil	Nil

#### 3.4 Details on research publications

	International	National	Others
Peer Review Journals	Nil	Nil	Nil
Non-Peer Review Journals	Nil	08	Nil
e-Journals	Nil	Nil	Nil
Conference proceedings	Nil	Nil	Nil

#### 3.5 Details on Impact factor of publications:

Range NA Average NA	h-index NA	Nos. in SCOPUS NA	
---------------------	------------	-------------------	--

# 3.6 Research funds sanctioned and received from various funding agencies, industry and other organisations

Nature of the Project	Duration	Name of the	Total grant	Received
Nature of the Project	Year	funding Agency	sanctioned	
Major projects	Nil	Nil	Nil	Nil
Minor Projects	Nil	Nil	Nil	Nil
Interdisciplinary Projects	Nil	Nil	Nil	Nil
Industry sponsored	Nil	Nil	Nil	Nil
Projects sponsored by	NII	NII	NII	NU
the University/ College	Nil	Nil	Nil	Nil

Students research projects (other than compulsor by the University)	y Nil	Nil		Nil	Nil	
Any other(Specify)	Nil	Nil		Nil	Nil	
Total	Nil	Nil		Nil	Nil	
3.7 No. of books published	i) With ISBN	No. Nil	Chapters	in Edited	d Boo Nil	
ii) \ 3.8 No. of University Departr	Without ISBN nents receivii				_	
UGO	C-SAP NA	CAS NA	D	ST-FIST	N	IA
DPE				BT Schen	ne/funds	IA
3.9 For colleges Aut INSP	onom NA PIRE NA	CPE N		OBT Star S	Scheme N (specify)	
3.10 Revenue generated thro	ough consulta	ancy NIL				
3.11 No. of conferences	Level	International	National	State	University	College
	Number	00	00	00	00	01
organized by the Institution	Sponsoring agencies	NA	NA	NA	NA	NA
3.12 No. of faculty served as	experts, chai	rpersons or res	ource pers	ons	Nil	
3.13 No. of collaborations	Interna	ational Nil	National	Nil	Any othe	Nil
3.14 No. of linkages created	during this ye	ear Nil				
3.15 Total budget for researc	h for current	year in lakhs :				
From Funding agency NA	A Fr	om Manageme	nt of Univ	ersity/Co	llege NA	
Total NA						

Type of Patent Number

National	Applied	NIL	
National	Granted	NIL	
International	Applied	NIL	
International	Granted	NIL	
Commorcialized	Applied	NIL	
Commercialised	Granted	NIL	

# 3.17 No. of research awards/ recognitions received by faculty and research fellows Of the institute in the year

Total	International	National	State	University	Dist	College
NIL						

3.18 No. of faculty from the Institution who are Ph. D. Guides and students registered under them NA
3.19 No. of Ph.D. awarded by faculty from the Institution NA
3.20 No. of Research scholars receiving the Fellowships (Newly enrolled + existing ones)
JRF NA SRF NA Project Fellows NA Any other
3.21 No. of students Participated in NSS events:
University level 75 State level NA
National level NA International level NA
3.22 No. of students participated in NCC events:
University level NA State level NA
National level NA International lev NA

year

3.23 No. of Awards won in NSS:

		University level	01	State level	Nil
		National level	Nil	International leve	el Nil
3.24 No. of Awards wor	n in NCC:				
		University level	NA	State level	NA
		National level	NA	International lev	NA
3.25 No. of Extension ac	ctivities organized				
University forur	m Nil Colleg	e forum 01			
NCC	Nil NSS	01	Any ot	her Nil	

3.26 Major Activities during the year in the sphere of extension activities and Institutional Social Responsibility

- Planting of trees, cleaning the environment.
- Organisation of Thalassemia camp.

# Criterion – IV

# 4. Infrastructure and Learning Resources

4.1 Details of increase in infrastructure facilities:

Facilities	Existing	Newly	Source of	Total
		created	Fund	
Campus area	16215sq.mts	Nil	NA	16215sq.mts.
Class rooms	18	Nil	NA	18
Laboratories	01	Nil	NA	01
Seminar Halls	Nil	Nil	NA	Nil
No. of important equipments purchased (≥ 1-0 lakh) during the current year.	02	00	NA	02
Value of the equipment purchased during the year (Rs. in Lakhs)	00	00	NA	00
Others	Nil	Nil	Nil	Nil

# 4.2 Computerization of administration and library

- 1. Office work is performed through computers.
- 2. Library work is done manually

4.3 Library services:

	Existing		Newly added		Total	
	No.	Value	No.	Value	No.	Value
Text Books	7600	NA	404	Rs.80800/	8004	NA
				-		
Reference Books						
e-Books						
Journals	06	NA	00	NA	06	NA
e-Journals						
Digital Database						
CD & Video						
Others (specify)						

4.4 Technology up gradation (overall)

	Total Computer s	Compute r Labs	Interne t	Browsin g Centres	Compute r Centres	Office	Depar t- ments	Othe rs
Existing	08	02	01	00	00	04	01	01
Added	10	02	01	00	00	06	01	01
Total	18	04	02	00	00	10	01	01

4.5 Computer, Internet access, training to teachers and students and any other programme for technology upgradation (Networking, e-Governance etc.)

1. Computer literacy programme for the staff started

# 4.6 Amount spent on maintenance in lakhs :

i) ICT	Rs.0 .08069
ii) Campus Infrastructure and facilities	Rs. 0.34190
iii) Equipments	Rs0.02465
iv) Others	Rs.0.14525
Total :	Rs. 0.59249

# Criterion – V

# 5. Student Support and Progression

5.1 Contribution of IQAC in enhancing awareness about Student Support Services

The students are informed about the Student Support services at the introductory meeting at the beginning of the session.

# 5.2 Efforts made by the institution for tracking the progression

The progress of the students is monitored through Mid-Term Tests and annual Test Examination and a record is maintained of each student.

UG	PG	Ph. D.	Others
990	NIL	NIL	NIL

(b) No. of students outside the state

(c) No. of international students

NIL

NIL

No	%		No	%	
482	48.7%	Men	508	51.3%	Women

	Last Year				This Year						
Gener al	SC	ST	OBC	Physically Challenged	Total	Gener al	SC	ST	OBC	Physically Challeng ed	Total
562	108	00	209	00	879	678	130	00	182	00	990

Demand ratio .93:1 (applications: seats)

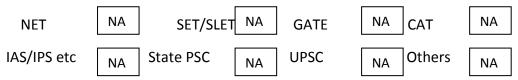
Dropout 30%

5.4 Details of student support mechanism for coaching for competitive examinations (If any)

Nil



# 5.5 No. of students qualified in these examinations



# 5.6 Details of student counselling and career guidance

Nil			


No. of students benefitted

NA

#### 5.7 Details of campus placement NIL

	Off Campus		
Number of Organizations Visited	Number of Students Participated	Number of Students Placed	Number of Students Placed

# 5.8 Details of gender sensitization programmes



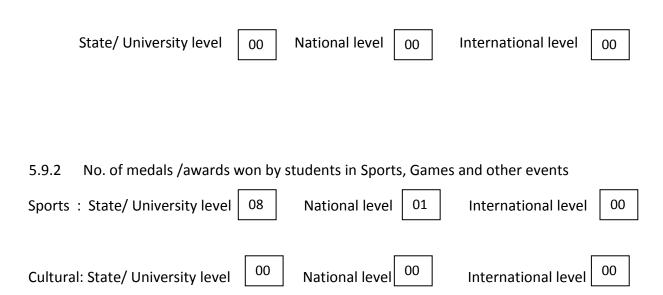
# 5.9 Students Activities

#### 5.9.1 No. of students participated in Sports, Games and other events

State/ University level 03

01 National level

No. of students	participated ir	cultural events
-----------------	-----------------	-----------------



### 5.10 Scholarships and Financial Support

	Number of students	Amount
Financial support from institution	46	Rs.20880/-
Financial support from government	88	Rs.305000/-
Financial support from other sources	NA	Na
Number of students who received International/National recognitions	NA	NA

#### 5.11 Student organised / initiatives

Fairs	: State/ University level	00	National level	00	International level	00	l
Exhibitio	n: State/ University level	00	National level	00	International level	00	

5.12 No. of social initiatives undertaken by the students 02

5.13 Major grievances of students (if any) redressed: No major grievance reported.

# Criterion – VI

#### 6. Governance, Leadership and Management

#### 6.1 State the Vision and Mission of the institution

Vision:	
	To be one of the best colleges in the district of Howrah through a
	combination of imparting quality education and promoting a sense of
	human values among the students.
Missi	on:
	To spread Higher Education in the rural area;
	To achieve excellence in education ;
	To enable the students of the rural area to obtain the degrees essential
	for pursuing post graduate degrees and competitive examinations.
	To contribute to the over-all development of the rural area by
	participating in the community activities.

#### 6.2 Does the Institution has a management Information System

The Governing Body of the college is formed as per the statutes of the university of Calcutta and the tenure of the GB is usually for a period of four years. The names of the members are published in the annual prospectus and the college website.

#### 6.3 Quality improvement strategies adopted by the institution for each of the following:

#### 6.3.1 Curriculum Development

The college being an affiliated institution has no scope for curriculum development and follows the syllabus of the parent university.

#### 6.3.2 Teaching and Learning

The usual method of teaching method is the chalk and talk but now with the procurement of computers and projector there is scope for ICT enabled teaching.

#### 6.3.3 Examination and Evaluation

The college serves as the Examination centre for university examinations. Student progression is monitored through Mid-term and annual tests.

- 6.3.4 Research and Development
  - Nil

6.3.5 Library, ICT and physical infrastructure / instrumentation

1.Books are added to the library.

2. New computers are procured.

#### 6.3.6 Human Resource Management

Nil

#### 6.3.7 Faculty and Staff recruitment

1. The permanent teaching posts are filled from teachers recruited by the West Bengal College Service Commission.

2. The part-time teachers are appointed after interview by a selection committee duly constituted by the GB.

### 6.3.8 Industry Interaction / Collaboration

Nil

#### 6.3.9 Admission of Students

Admission of students is done strictly on the basis of merit.

6.4 Welfare schemes

Teaching	Nil	for
Non	Nil	101
teaching		
Students	Student Health Home,	
	Concession to the needy.	

6.5 Total corpus fund generated	NA		
6.6 Whether annual financial audit has b	een done	√ Yes	No

6.7 Whether Academic and Administrative Audit (AAA) has been done?

Audit Type	Ext	ernal	Internal		
	Yes/No	Agency	Yes/No	Authority	
Academic	No		No		
Administrative	No		No		

6.8 Does the University/ Autonomous College declares results within 30 days?

For UG Programmes

No 🗸

For PG Programmes



6.9 What efforts are made by the University/ Autonomous College for Examination Reforms?

Yes

Yes



6.10 What efforts are made by the University to promote autonomy in the affiliated/constituent colleges?

NA

# 6.11 Activities and support from the Alumni Association

The former students offer feedback informally by offering suggestions, though the Association not yet formally registered.

#### 6.12 Activities and support from the Parent – Teacher Association

There is no formal Parent-Teacher association as yet but the parents are free to come and talk about the prospects of their wards.

## 6.13 Development programmes for support staff

All are encouraged to make use of computers.

### 6.14 Initiatives taken by the institution to make the campus eco-friendly

The students take part in cleaning the campus and gardening is done, seasonal flowers are grown.

#### **Criterion – VII**

#### 7. Innovations and Best Practices

7.1 Innovations introduced during this academic year which have created a positive impact on the functioning of the institution. Give details.

1. Thalassaemia screening camp organised by the NSS Unit drew a huge response.

2. Flood rescue and relief work done by the students of the college have endeared the students to the community.

- 7.2 Provide the Action Taken Report (ATR) based on the plan of action decided upon at the beginning of the year
  - 1. Successful completion of Mid-term and annual Test Examinations.
  - 2. Special magazine for the silver jubilee occasion published.
  - 3. University Examinations were conducted properly.

7.3 Give two Best Practices of the institution (*please see the format in the NAAC Self-study Manuals*)

- 1. Relationship between the college and the community.
- 2. Peaceful holding of Students' Union Election.

### \*Provide the details in annexure (annexure need to be numbered as i, ii,iii)

7.4 Contribution to environmental awareness / protection

- Attempts are made to keep the campus neat and clean.
   New saplings are planted.
- 7.5 Whether environmental audit was conducted?



7.6 Any other relevant information the institution wishes to add. (for example SWOT Analysis)

Strength: Good harmonious relationship between the teacher and the student. Weakness: Location of the College in a flood prone area. Opportunities: To serve and stand by the poor people belonging to the agricultural community. Threat: Mushrooming of coaching centres even in the villages.

### 8. Plans of institution for next year

- 1. Celebration of Swami Vivekananda's 150<sup>th</sup> birth centenary.
- 2. Creation of a new space for library.

# Name Smritiranjan Pramanik

Name Saumitra Sarkar

Teacher-in Charge (IQAC) JOYPUR PANCHANAN ROY COLLEGE P.O.- Joypur-Fakirdas: Amta-II Dist.- Howrah - 711 401

Signature of the Coordinator, IQAC

Signature of the Chairperson, IQAC

span

al & Secretary Joynur Panchanan Roy College P.O.- Joypur-Fakirdas, Amta-II Dist. ; Howrah - 711 401

\*\*\*

# <u>Annexure I</u>

#### Abbreviations:

CAS	-	Career Advanced Scheme
CAT	-	Common Admission Test
CBCS	-	Choice Based Credit System
CE	-	Centre for Excellence
СОР	-	Career Oriented Programme
CPE	-	College with Potential for Excellence
DPE	-	Department with Potential for Excellence
GATE	-	Graduate Aptitude Test
NET	-	National Eligibility Test
PEI	-	Physical Education Institution
SAP	-	Special Assistance Programme
SF	-	Self Financing
SLET	-	State Level Eligibility Test
TEI	-	Teacher Education Institution
UPE	-	University with Potential Excellence
UPSC	-	Union Public Service Commission

\*\*\*\*\*